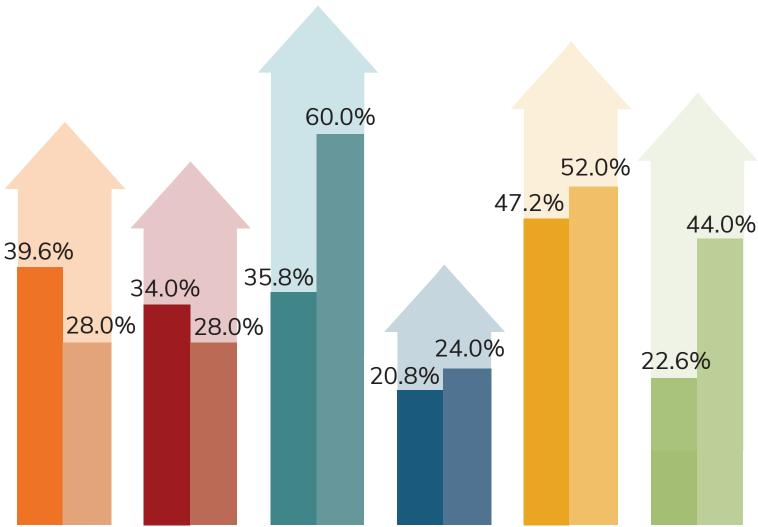
The MA DSRIP TA Program

The MA DSRIP TA Program was created by MassHealth, the Commonwealth of Massachusetts' Medicaid and Children's Health Insurance Program, to support and build the capacity of Accountable Care Organizations, Community Partners, and Community Service Agencies. The TA Program launched in September 2018 as part of a statewide effort to improve the health outcomes and experiences of MassHealth members. The information in this infographic reflects data through June 30, 2019.

TA Applications - How are ACOs and CPs thinking about TA resources to build strong, effective organizations?

The darker bar represents the proportion of ACO TA applications that seek to advance a particular Competency Area; the **lighter bar** represents the proportion of CP TA applications that seek to advance a particular Competency Area.



6 Competency Areas

Respect, understand, and engage MassHealth members

Honor, enlist, and develop provider and care team insights and capabilities

Access, apply, and exchange data across all entities involved in MassHealth

member wellness and care Develop and implement financial models that promote provider and staff buy-in and advance the achievement of quality

benchmarks, appropriate utilization of

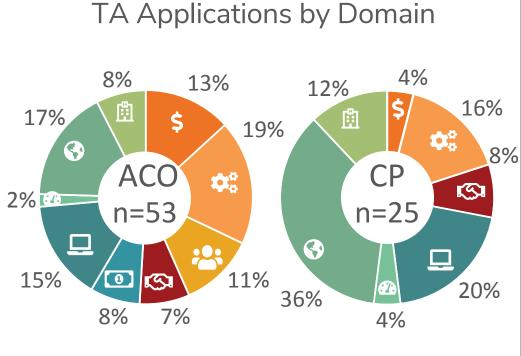
sustainability Provide coordinated care and/or complex care management that is highly responsive to MassHealth member needs and preferences

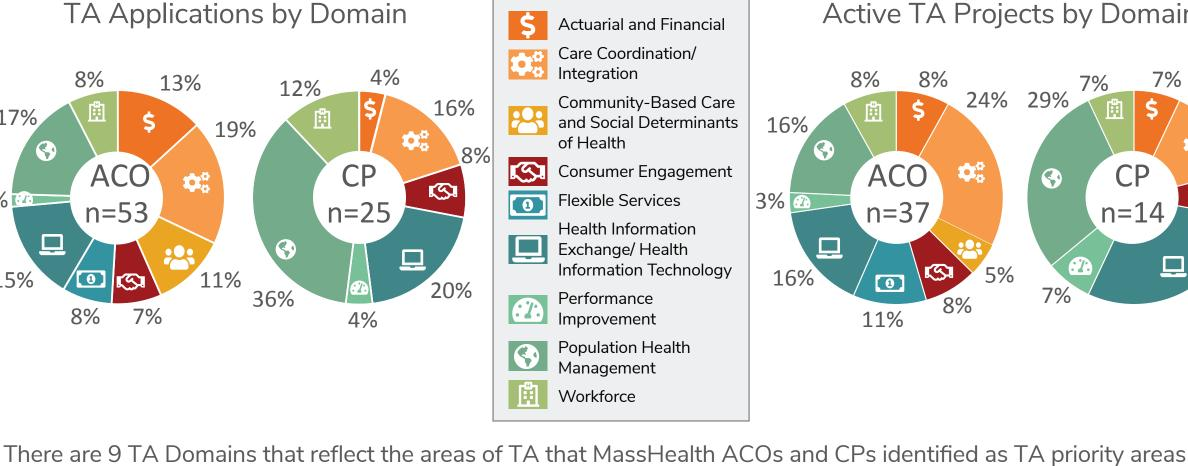
care, and long-term organizational

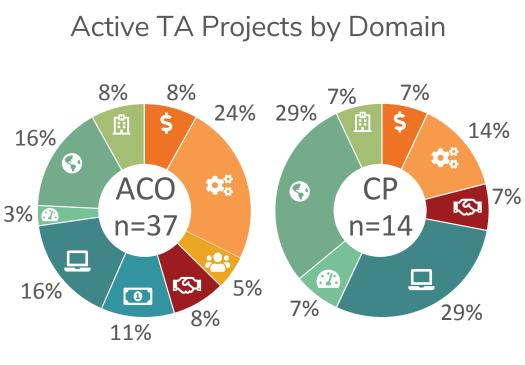
Actively develop and maintain a foundation of, and disseminate up-to-date knowledge in all areas relevant to building and running a high performing, sustainable MassHealth ACO or CP

Competency Areas outline the key spaces within which ACOs and CPs should continually develop their capabilities in order to improve experience and health outcomes while lowering total cost of care for MassHealth members. A single TA project may build ACO or CP capabilities within multiple Competency Areas.

ACO and CP TA Projects



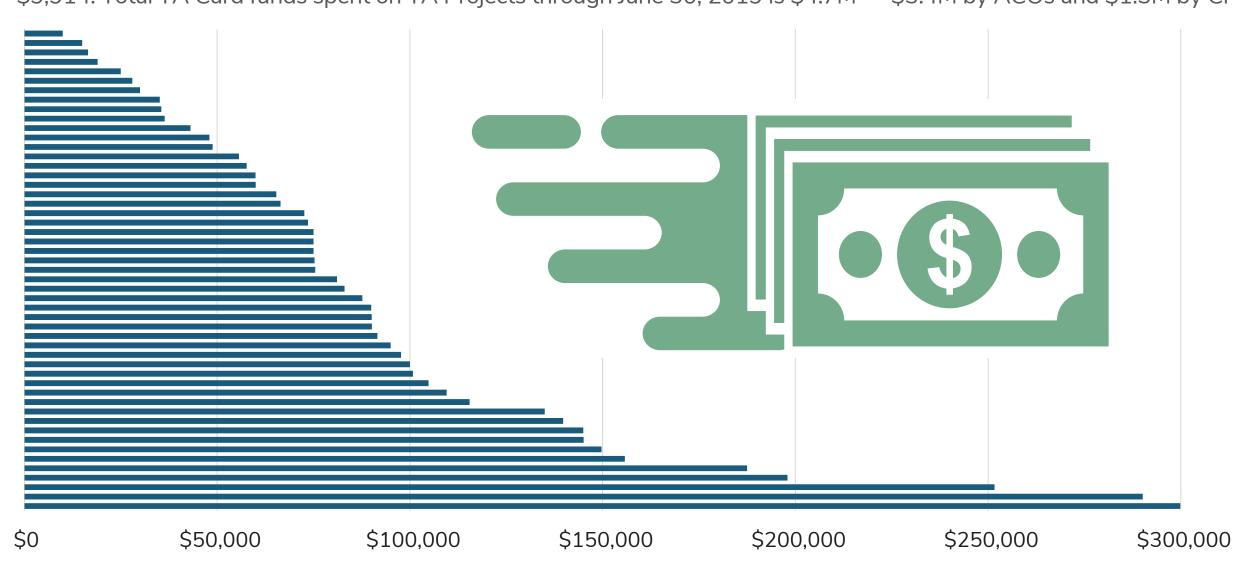




during their first year of implementation.

Total TA Card Funds Spent on TA Projects

ACO and CP TA projects range in size and scope, with the largest TA project budget at \$299,858 and the smallest at \$9,914. Total TA Card funds spent on TA Projects through June 30, 2019 is \$4.7M — \$3.4M by ACOs and \$1.3M by CPs.



TA Application Approval ACOs and CPs submit a brief TA project application through the TA Marketplace to expedite approval.

A Window Into the Process:

40

and CPs.

Median days to approval is seven.

35 Days to Approval 10 Experience of 71 Approved TA Applications Vendors Engaged in MA DSRIP TA Projects

Budget Approval Once a TA project application is approved, the ACO or CP

A Window Into the Process: SOW and

works with their preferred TA Vendor to develop a SOW and budget. Rapid review and approval takes place to ensure efficient project start- up. Median days to approval is six.



Currently, 23 unique TA Vendors (49% of the TA Vendor catalog) are working on the 51 active TA projects with ACOs

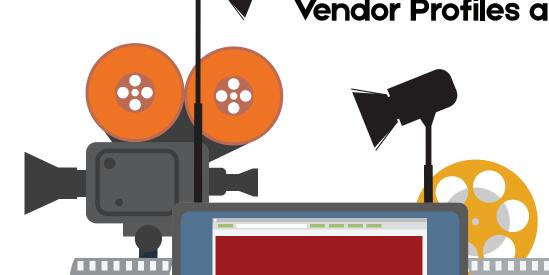
Vendors **Vendors** engaged in **Project** engaged in **Projects** Vendors Vendor Vendor engaged in engaged in engaged in **Projects Projects Projects**

Collaborating to improve service

TA Projects are...

- Achieving cost, quality and health outcome goals Addressing food and housing insecurity
- Providing project management and support
- Reporting on quality measures Addressing quality gaps
- Standardizing trainings
- Modernizing through electronic exchange





Vendor Profiles are Getting a Makeover! Vendor profiles were updated with new information and flash promotional videos in September 2019. Visit the Vendor Catalog to learn more!